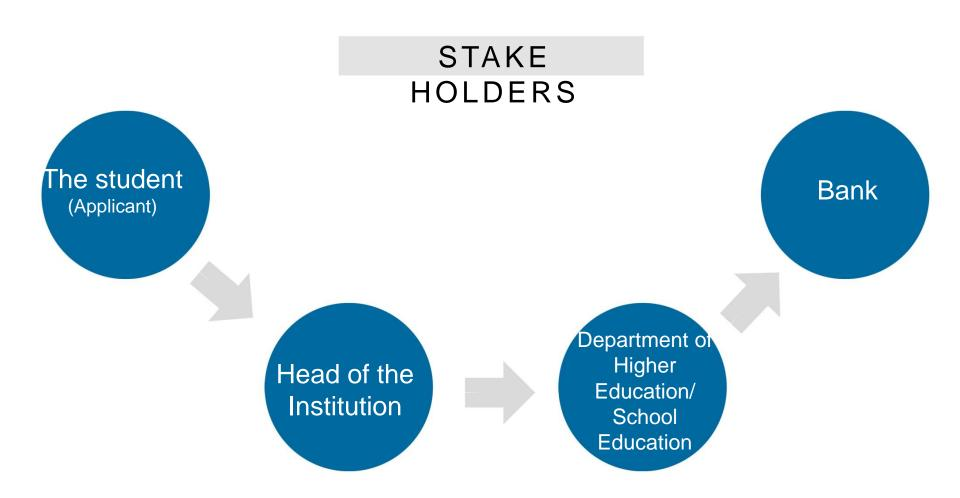
#### USER MANUAL

## ONLINE APPLICATION & LOAN SANCTION PROCESS TO BE FOLLOWED BY THE BANKERS

## WEST BENGAL STUDENT CREDIT CARD SCHEME

**GOVERNMENT OF WEST BENGAL** 

https://wbscc.wb.gov.in



#### LOGISTIC ARRANGEMENTS AT BANK

- Computer
- Printer
- Internet Connection
- Scanner

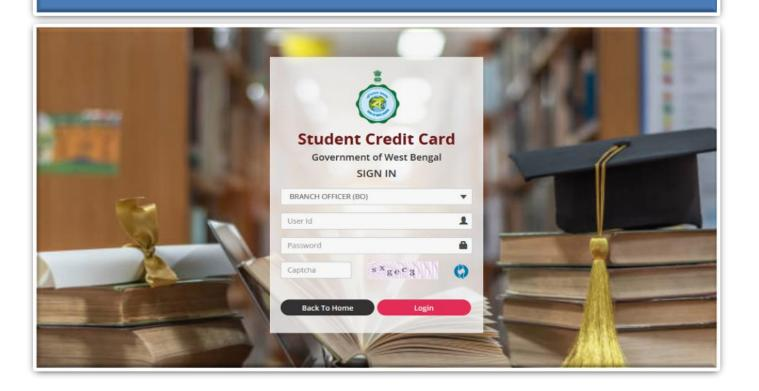


#### Step:

Open the home page of portal for West Bengal Students Credit Card (https://wbscc.wb.gov.in) in any browser and click on **Administrator Login** option on the top right corner of the landing page. Click on **Stakeholders** button followed by **Bank** button. You will be taken to the Bank Log In Page.

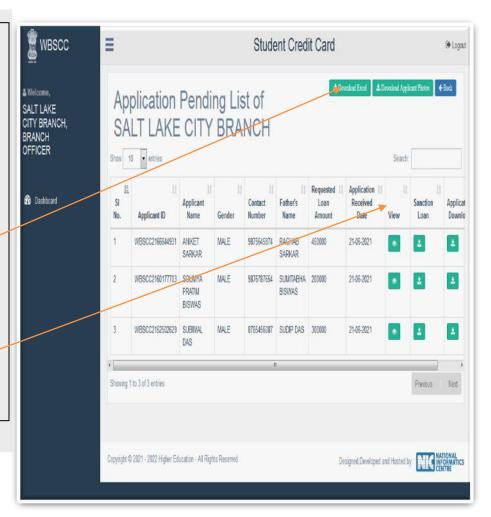
Enter Log In ID (**IFSC Code**) and Password. Put Captcha and Sign In. (Passwords will be created for each bank branch and will be shared.)

#### THE BANK LOG IN PAGE

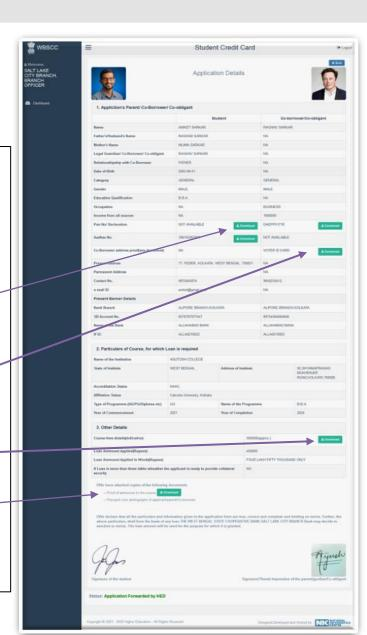


The Dashboard will appear as Step: 1 follows. Step\_2.bank\_dashboard.png WBSCC  $\equiv$ Student Credit Card ( Logout **Application Details** SALT LAKE CITY BRANCH. BRANCH OFFICER **Application** Loan Loan Pending Sanctioned Rejected **Pending** View Details View Details Loan **Sanctioned** NATIONAL INFORMATICS 1 - 2022 Higher Education - All Rights Reserved Designed, Developed and Hosted by Loan Rejected

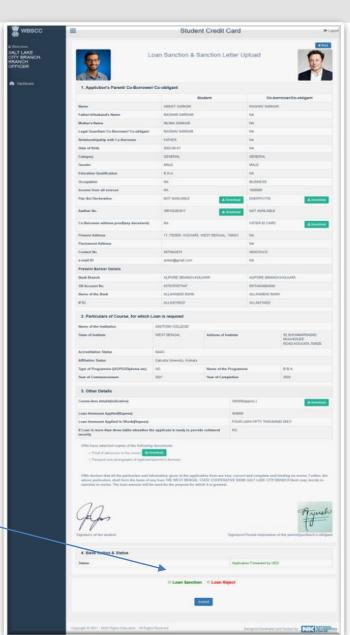
- ✓ Click on Application Pending menu on the Dashboard.
- ✓ The adjacent shown page will appear.
- ✓ An MS Excel Sheet containing all Pending Applications can be generated and downloaded Accordingly by clicking the **Download Excel** button at top right corner.
- ✓ Click the View icon.



- ✓ Click on the view icon of a particular Application.
- √The adjacent shown page will appear.
- ✓ Following documents can be downloaded from the page:
- a. PAN & Aadhar of the Applicant
- b. PAN & Address Proof of the Co-borrower
- c. Course Fee Detail
- d. Proof of Admission of the Applicant



- ✓ Click on the **Application Pending** menu of the Dash Board as shown in the Step 3 above.
- ✓ Click on the **Sanction Loan** icon of a particular application.
- ✓ The adjacent shown page will appear.
- ✓ Click on Loan Sanction or Loan Reject button as applicable.

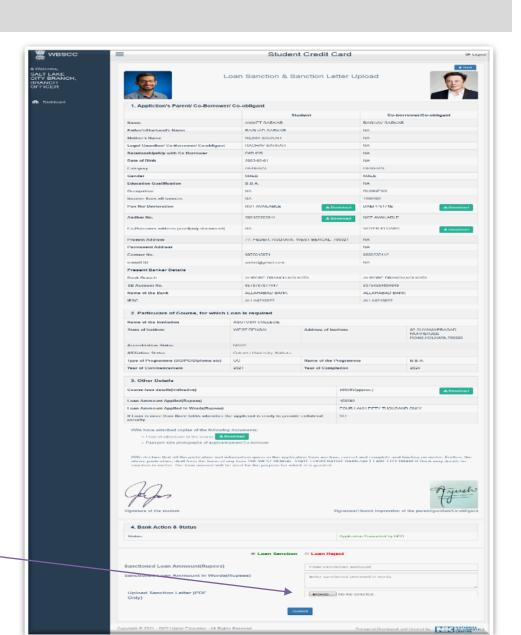


#### Step: 5

- √When a Loan is sanctioned as described in Step 4 above, following page will appear.
- ✓ Put sanctioned amount in numeric and in words.
- ✓ Upload copy of the Sanction Letter and

Submit.

SMS will go to Student

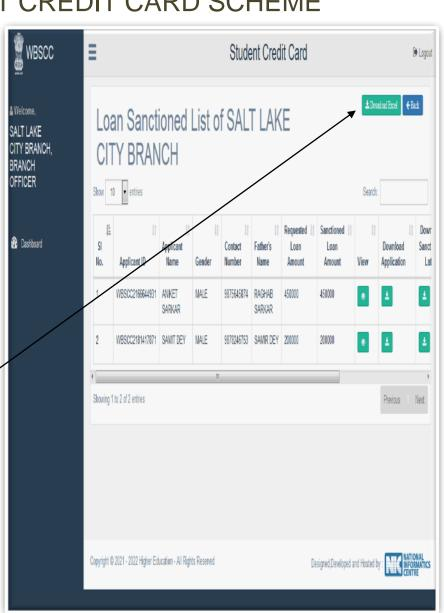


Step: 6

✓ Click on Loan Sanctioned menu at the Dash Board.

- ✓ List of all Sanctioned Loans can be viewed.
- ✓ An MS Excel Sheet containing all loan sanctioned cases can be generated and downloaded accordingly by clicking the **Download**

Excel button at top right corner.

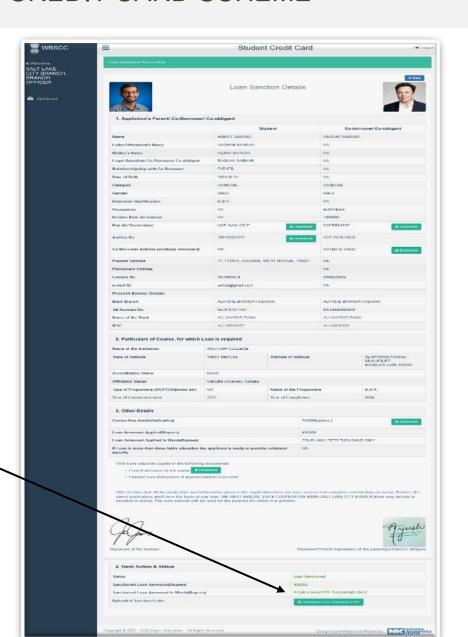


- ✓ Click View icon as described in Step 6 above.
- ✓A sanctioned Loan Applications can be viewed from the list by clicking the View icon.
- ✓ Copy of the Sanction

  Letter can be downloaded

  from this page. Step 8.Bank

  Loan Sanctioned.png



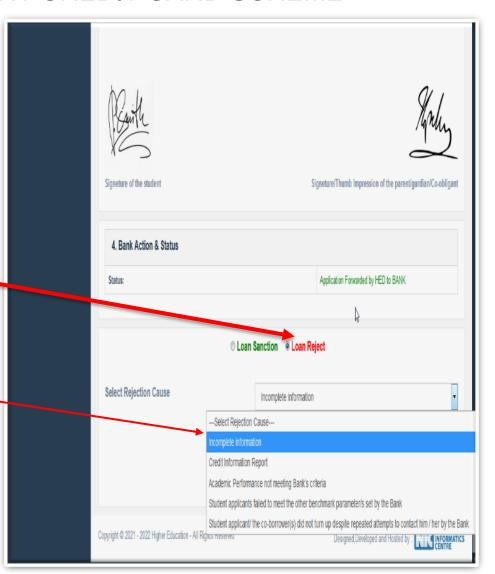
#### ONLINE APPLICATION & LOAN SANCTION PROCESS

#### WEST BENGAL STUDENT CREDIT CARD SCHEME

Step: 8

✓When a Loan
Application is rejected,
click on the Reject Loan
Button.

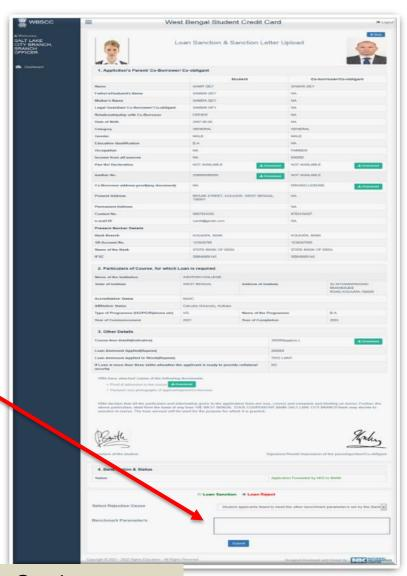
✓ Select Rejection Cause. from the drop down menu as in the adjacent shown page.



Step: 9

✓ After clicking on Rejection Cause, give **Benchmark** Parameter/s in words in the box below as per your Bank norms and

submit.Step\_10.Bank Loan Reject.png



#### Step:

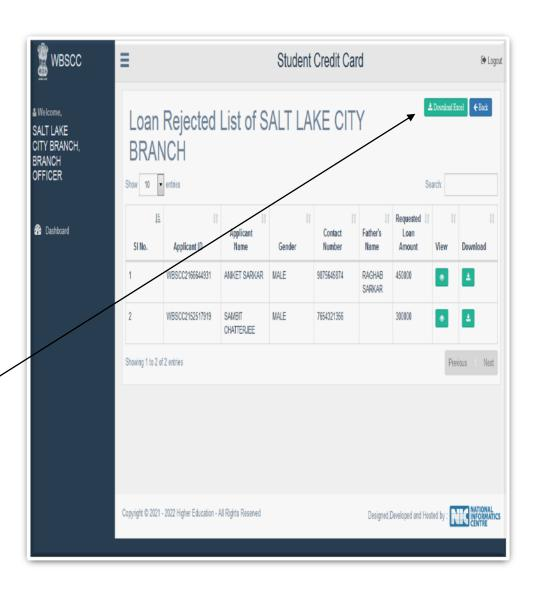
**10** 

- ✓ Click on the **Loan Rejected** menu at the Dashboard to see all Rejected Applications.
- √The adjacent shown page will appear.
- ✓ An MS Excel Sheet containing all loan rejected cases can be generated and downloaded accordingly by clicking the

corner. Step\_11.Bank Loan Reject

**Download Excel** button at top right

List.png



#### Step:

11

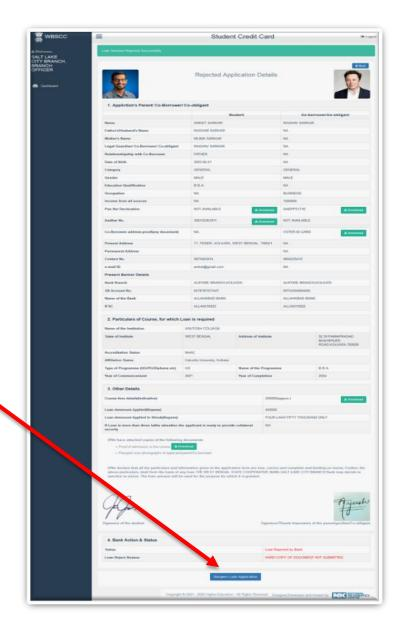
- ✓ Click on view icon of any application in the Rejected Application List of Step: 11 above.
- ✓ The Rejected Application can be seen as adjacent shown page.
- ✓ If the Reopen Loan

  Application button is clicked, the Application shall move to Application Pending List again and shall become

Reject.png

Discussion on Bank related FAQ.

live.Step\_12.Bank Loan



## **State Training Plan**

Level	Who will train	Whom to train	By which date
State Level	State Officials	1. ADM, LDM of districts. 2. State Nodal officers of all Banks. 3. SLBC Officials, 4. Officials of Institutional Finance.	28.06.21
District Level	ADM and LDM of respective district.  For Kolkata, by State Nodal Officer for respective Bank.	All District Head of different Banks at districts level. For Kolkata- respective branches.	29.06.21- Share the link with HED. Left out training on 30.06.21.
District Branch Level	ADM/ LDM/ District Nodal Officer of each Bank For Kolkata, by State Nodal Officer for respective Bank.	For all Bank branches within the district.  For Kolkata- respective branches.	02/07/21- Share the link with ADM. Left out training on 03.07.21.

#### Credentials and Dash Board

- Login credentials for State / District Nodal Officers/ all Branches of each Bank will be created.
- Dash Board for State / District Nodal Officers of each bank.
- Compliance report from ADM and LDM that District level Training (By 30.06.21) and Branch Level Training (By 03.06.21) held properly and all Bank branches have been trained.

#### ONLINE APPLICATION & LOAN SANCTION PROCESS

# Thank You (o)

### WEST BENGAL STUDENT CREDIT CARD SCHEME GOVERNMENT OF WEST BENGAL

https://wbscc.wb.gov.in